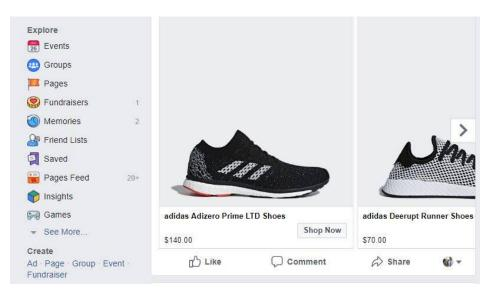
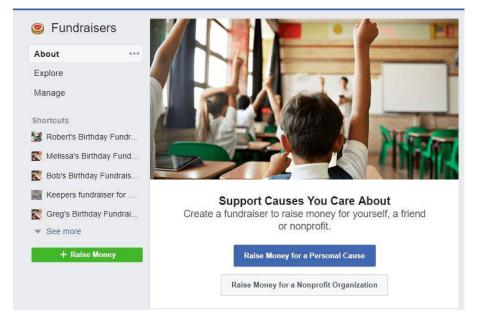
Steps for Fundraising on Facebook

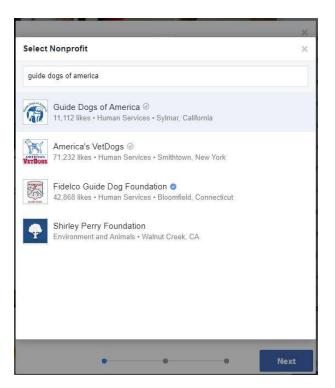
1. First log into your Facebook account and look to the left side of your homepage to find the fundraiser tab. Click "Fundraisers"



2. Next select: "Raise Money for a Nonprofit Organization"



3. Type in the search box: Guide Dogs of America, to select our non profit



4. Click "Next" and enter the details of your fundraiser and you are on your way!

Let's start with the basics			
Who are you raising money for?			
Guide Dogs of America			1
How much money do you want to	raise? (i)		
200		USD	*
When should your fundraiser end?	? (1)		
Aug 9, 2018			
Fundraisers are 🕅 Public, so anyo	one on or off Fac acebook can do		nly people
on r.		liate.	Next